

CYCLE PARKING

Dudley 102

Kenilworth 103

104 Kenilworth Porch & Compound

Installation 105

Compound 106

107 **Premier**

108 **Tintagel**

Dalton 109

110 **Traditional**

Wall Mounted 111

112 Cycle Racks

Sheffield Racks & Loops 114

115 **Cost Saver Racks**

DUDLEY SHELTERS



The Dudley Shelter combines contemporary design at a competitive price. This Shelter is available with a perspex roof and optional end panels in a galvanised and powder coated finish.

- Leg frames can either be bolted to the floor or grouted into the ground.
- Designed for use with our Sheffield Loops and Racks, please see
- Initial shelters can be linked side by side to form longer runs.
- Adjustable feet for on-site positioning.
- Supplied with a 4mm PETG perspex roof.
- Available in galvanised or galvanised and powder coated finish.



COLOUR OPTIONS











Dud	ley	Cycl	e S	hel	ter

Height x Depth	Width	With Perspex End Panels	Galvanised	Price	Galvanised & Powder Coated	Price
	2000	Without Daysnay	SCDUD2020VXX	£1,166.00	SCDUD2020JX	£1,316.00
2230mm high	4000	Without Perspex	SCDUD4020VXX	£1,400.00	SCDUD4020JX	£1,575.00
2150mm deep	2000	With Perspex	SCDUD2020VPX	£1,416.00	SCDUD2020JP	£1,566.00
	4000		SCDUD4020VPX	£1,650.00	SCDUD4020JP	£1,825.00

cupboards

KENILWORTH SHELTERS



The Kenilworth is an attractive, curved cycle shelter, popular with schools and colleges and offers floor to roof level protection from the prevailing elements. This is a tough, robust structure with vandal resistant features.

- Zinc coated with a powder coated finish in a range of RAL colours - also available fully galvanised.
- Leg frames can either be bolted to the floor or grouted into the ground.
- Designed for use with our Sheffield and Loops and Racks, please see page 114.
- Initial shelters can be linked side by side to form longer runs.
- The Kenilworth is also available as a cycle compound, with or without security gates, please call sales for details.
- Supplied with a 5mm PETG perspex roof and sides.

COLOUR OPTIONS











Height x Depth	Width	Galvanised	Price	Powder Coated	Price
	2000	SCKN20200V	£1,931.25	SCKN2020OJ	£1,931.25
2230mm high	3000	SCKN30200V	£2,115.18	SCKN3020OJ	£2,115.18
2150mm deep	4000	SCKN40200V	£2,299.11	SCKN4020OJ	£2,299.11
	5000	SCKN50200V	£2,483.04	SCKN50200J	£2,483.04

KENILWORTH PORCH SHELTERS



With all the benefits of our Kenilworth shelter but with the added security of a lockable door.

- Constructed from heavy duty box section welded end frames.
- Curved roof design to allow water to drain away.
- Excellent visibility due to clear PETG cladding.
- Base plate or sub fixing.
- A range of colours are available, please state upon order.



Price

£3,290.28

£3,934.03

£4,291.67

£3,404.72

£4,048.47

£4,406.11

Kenilworth Secure Shelter Size H.D mm Width mm Door Option Galvanised Powder Coated 3000 SCKP3032PGOV SCKP3032PGOJ SCKP4032PGOV 4000 SCKP4032PGOJ Prespex Door 5000 SCKP5032PGOV SCKP5032PGOJ 2500.3200 3000 SCKP3032SGOV SCKP3032SGOJ

Decorative Steel

Door

KENILWORTH CYCLE COMPOUND SHELTERS

4000

5000



SCKP4032SGOV

SCKP5032SGOV

SCKP4032SGOJ

SCKP5032SGOJ

Kanilworth	Cycla	Compound	
Kellilworth	Cycle	Compound	

Size H.D mm	Width mm	Galvanised Code	Price	Powder Coated Code	Price
	4000	SCKEN4055GOV	£5,722.23	SCKEN4055GOJ	£5,722.23
2230.5500	8000	SCKEN8055GOV	£9,584.73	SCKEN8055GOJ	£9,584.73
	12000	SCKEN1255GOV	£12,302.77	SCKEN1255GOJ	£12,302.77

Attractive, domed cycle compound, ideal for schools, colleges and workplaces. Tough, robust structure and gate with vandal resistant features. Zinc coated with a powder coated finish, also available galvanised. Leg frames can either be bolted to the floor or grouted into the ground. A range of colours are available, please state upon order.



cupboards

CYCLE SHELTER INSTALLATION







In addition to designing, manufacturing and delivering your QMP shelters, we can also install at your customers premises. For a moderate charge, our expert installation crews, backed by our professional project management team, will ensure your order is installed on-site at a convenient time and to the highest standards.

Our experienced and fully trained installation team:

- Work safely within current Health & Safety regulations and willingly comply with site rules and regulations.
- Work quickly to minimise disruption.
- Bring all necessary tools and equipment with them.
- Are courteous and friendly at all times.
- Carry ID if required.
- Ask for a signature to confirm complete satisfaction of work.

Our service includes:

- Moving the order from point of delivery to point of use.
- Unpacking the order from its protective transit packaging.
- Assembling all product supplied in flat pack format.
- Positioning the product in the correct place.
- Securing product to wall or floor as applicable.
- By prior arrangement, carrying out limited selected ground works.

COMPOUND SHELTERS



A stylish compound with facilities to house up to 48 bikes. Fitted with a curved roof, made from UV resistant opaque polycarbonate panels and optional central canopy for extra security and weather protection.

- Covered shelter for minimum of 16 bikes larger sizes available to accommodate higher numbers.
- Attractive gate with hasp to take padlock (padlock not included).

- Side panels made from tough clear perspex.
- Optional central security canopy.
- Comes complete with twin level bike racks.
- All metal parts powder coated for improved weather resistance.
- Must be bolted to 250mm thick concrete (fixings included).
- Delivered in knock-down form.

COLOUR OPTIONS

Please add corresponding letters to the end of the code















and security canopy

Cycle Compound With Lockable Gate & Canopy						
Size H.W.D.	Stores	Code	Price			
2625.5500.3000	16 Bikes	SWC215530S2	£6,697.39			
2625.5500.6000	32 Bikes	SWC215560S4	£10,715.36			
2625 5500 0000	49 Bikos	CWC21EEOOCC	£14 400 07			



Cycle Compound With Lockable Gate						
Size H.W.D.	Stores	Code	Price			
2325.5500.3000	16 Bikes	SWC215530G2	£6,271.37			
2325.5500.6000	32 Bikes	SWC215560G4	£9,862.22			
2325.5500.9000	48 Bikes	SWC215590G6	£13,277.05			

cupboards

PREMIER SHELTERS



The Premier Cycle Shelter has a more curved, contemporary design intended to blend into both traditional and modern environments, thus providing tidy and secure storage of cycles on any site.

- Choice of clear perspex or powder coated steel side & back panels.
- Adjustable feet for on-site positioning.
- Parabolts for surface mounting included. Must be bolted to 250mm thick concrete for stability.
- Site survey and erection service available.
- Comes complete with twin-level integrated bike rack for 8 bikes.
- When ordering extension frame please refer to colour code at the bottom left of the page.





Premier Shelter - Clear Perspex Sides						
Size H.W.D.	Code	Initial	Extension			
2320.3000.2100	SC223021X	£2,843.98	£2,590.89			

Premier Shelter - Perforated Steel Sides						
Size H.W.D.	Code	Initial	Extension			
2320.3000.2100	SC223021P	£2,560.29	£2,375.47			

walkways

trucks & trolleys smoking shelters

canteen furniture

TINTAGEL SHELTERS



The Tintagel cycle shelter is a simple yet modern design and has a robust, all weather construction. A unique design feature of the Tintagel is that the leg frames can be used as racks to provide additional cycle parking spaces if required.

- Easily accessed from both sides.
- Zinc coated with a powder coated finish in a range of RAL colours also available fully galvanised.
- Leg frames can either be bolted to the floor or grouted into the ground.
- Designed for use with our Sheffield and Harrogate stands and
- The standard Tintagel design is off-centre, where one side is lower than the other; other configurations are also available. Please see below.

COLOUR OPTIONS















Off-Centre version one side lower than the other



Centre version all legs are of equal length



Double Width version two off-centre units joined together

Tintagel Cycle Shelter - Off Centre						
Height x Depth	Width	Galvanised	Price	Powder Coated	Price	
	2000	SCTT2020FV	£1,379.46	SCTT2020FJ	£1,379.46	
2530mm high at front	3000	SCTT3020FV	£1,563.24	SCTT3020FJ	£1,563.24	
2160mm high at rear 2150mm deep	4000	SCTT4020FV	£1,747.32	SCTT4020FJ	£1,747.32	
	5000	SCTT5020FV	£1,931.25	SCTT5020FJ	£1,931.25	

Tintagel Cycle Shelter - Centred						
Height x Depth	Width	Galvanised	Price	Powder Coated	Price	
	2000	SCTT2020NV	£1,379.46	SCTT2020NJ	£1,379.46	
2530mm high	3000	SCTT3020NV	£1,563.24	SCTT3020NJ	£1,563.24	
2150mm deep	4000	SCTT4020NV	£1,747.32	SCTT4020NJ	£1,747.32	
	5000	SCTT5020NV	£1,931.25	SCTT5020NJ	£1,931.25	

euroslide



The Dalton cycle shelter is a simple yet modern design and has a robust, all weather construction.

- Easily accessed from both sides.
- Zinc coated with a powder coated finish in any RAL colour also available fully galvanised.
- Leg frames can either be bolted to the floor or grouted into the ground.
- Designed for use with the Sheffield and Harrogate stands and racks.
- Ideal for schools, colleges & workplaces.



COLOUR OPTIONS











Dalton Shelter - Powder Coated			
Size H.W.D.	Code	Price	
2530 x 2000 x 2540	SCDLTN2020P	£1,540.18	
2530 x 3000 x 2540	SCDLTN3020P	£1,745.36	
2530 x 4000 x 2540	SCDLTN4020P	£1,950.89	

Dalton Shelter - Galvainsed		
Size H.W.D.	Code	Price
2530 x 2000 x 2540	SCDLTN2020G	£1,540.18
2530 x 3000 x 2540	SCDLTN3020G	£1,745.36
2530 x 4000 x 2540	SCDLTN4020G	£1,950.89

TRADITIONAL SHELTERS



These shelters provide storage and security with a screened appearance for landscaped sites. Selected shelters can also be used for mixed parking of both cycles and motorcycles by fitting bike racks in one section.

- Robust all-weather construction.
- Choice of galvanised or powder coated sheet steel side & back panels.
- Adjustable feet for on-site positioning.
- Parabolts for surface mounting included. Must be bolted to 250mm thick concrete for stability.
- Site survey and erection service available.
- Perforated panels are supplied light grey as standard.
- Light blue panels available POA.
- Cycle racks sold separately.

COLOUR OPTIONS Frame Colour Options Extension Frame Colour Options Please add corresponding letters to the end of the code

Traditional Shelter - Galvanised Sides, Open Back					
Size H.W.D.	Initial	Extension			
2180.2450.1900	SC211924G	£1,075.91	£931.12		
2180.2450.2500	SC212524G	£1,167.68	£985.27		
2180.3060.1900	SC211930G	£1,383.14	£1,291.32		
2180.3060.2500	SC212530G	£1,500.86	£1,398.44		
Traditional Shelter - Galvanised Sides, Closed Back					

Traditional Shelter - Galvanised Sides, Closed Back			
Size H.W.D.	Code	Initial	Extension
2180.2450.1900	SC211924K	£1,239.53	£1,060.31
2180.2450.2500	SC212524K	£1,313.69	£1,114.76
2180.3060.1900	SC211930K	£1,538.53	£1,376.08
2180.3060.2500	SC212530K	£1,658.59	£1,426.69

Traditional Shelter - Perforated Sides, Open Back				
Size H.W.D.	Code	Initial	Extension	
2180.2450.1900	SC211924B	£1,534.99	£1,379.61	
2180.2450.2500	SC212524B	£1,680.96	£1,494.97	
2180.3060.1900	SC211930B	£1,851.65	£1,726.87	
2180.3060.2500	SC212530B	£2,064.71	£1,895.20	

Traditional Shelter - Perforated Sides, Closed Back					
Size H.W.D.	Code	Initial	Extension		
2180.2450.1900	SC211924C	£1,783.37	£1,588.70		
2180.2450.2500	SC212524C	£1,921.10	£1,743.35		
2180.3060.1900	SC211930C	£2,122.39	£1,968.19		
2180.3060.2500	SC212530C	£2,347.22	£2,156.52		

euroslide

111



A cost effective means of storing up to 8 bikes under cover, without the need for extensive ground works. Apart from the two front supporting legs, all parts mount to a suitable brick or stone wall.

- Robust all-weather construction.
- Comes complete with twin-level bike rack for storing up to 8 bikes.
- Supplied in kit form with easy to follow instructions for on-site assembly and installation.
- Parabolts for front support legs included. Must be bolted to 250mm thick concrete (wall fixings not included).



COLOUR OPTIONS

Please insert corresponding letter into the code*











Wall Mounted Cycle Shelt	er For 8 Bikes
Ci HIM D	C. I.

Size H.W.D.	Code	Price
2270.3000.1900	SCW223019*IX	£1,201.86

Wall Mounted Cycle Shelter Extension For 8 Bikes			
Size H.W.D.	Code	Price	
2270.3000.1900	SCW223019*IE	£1,138.30	

CYCLE RACKS



PILLAR RACKS

A sturdy, value for money rack that grips the wheels. Bikes can be stored at two levels with wheel ramps to the upper level (ramps are bolted on). Available as single or double sided units.

- Made from tubular steel.
- Simply bolts to floor.
- Tough welded construction.
- Powder coated dark grey.

Pillar Bike Rack - Si	ngle Sided		
Size H.W.D.	Stores	Code	Price
690.1450.985	4 Bikes	SRPILLSG4KXX	£221.54
690.2330.985	6 Bikes	SRPILLSG6KXX	£259.09

Pillar Bike Rack - Do	ouble Sided		
Size H.W.D.	Stores	Code	Price
690.1450.1840	8 Bikes	SRPILLDS8KXX	£295.36
690.2330.1840	12 Bikes	SRPILLDSTKXX	£340.69

CLAW RACKS

A stand alone twin-level bike rack for up to 12 bikes. Available as single sided units for siting against walls and double sided units for access from two directions.

- Made from tubular steel.
- Simply bolts to floor.
- Fully welded no assembly required.
- Powder coated dark grey.



Claw Bike Rack - Si	ngle Sided		
Size H.W.D.	Stores	Code	Price
670.1445.790	4 Bikes	SRCLAWSG4KXX	£323.71
670.2325.790	6 Bikes	SRCLAWSG6KXX	£382.57

Claw Bike Rack - Double Sided						
Size H.W.D.	Stores	Code	Price			
670.1665.790	8 Bikes	SRCLAWDS8KXX	£500.29			
670.2545.790	12 Bikes	SRCLAWDSTKXX	£700.40			



SCOOTER RACKS

Stylish, robust and simple to use design. These racks are available in a wide range of primary colours to fit in with the surrounding environment. These scooter racks are popular in schools and public places where security could be a concern.

- Wide range of colours available.
- Powder Coated as standard, Galvanised finish available.
- Supplied with floor bolts for concrete fixing.
- Single and double sided option available.

Scooter Rack						
Size H.W.	Description	Stores	Code	Price		
800. 1050	Single Sided	10	SCO018010	£297.44		
800. 1050	Double Sided	20	SC0028010	£362.60		



CYCLE RACKS

QMP

TRADITIONAL RACKS

A sturdy twin-level rack designed to fit in a Traditional Cycle Shelter - see page 110. Up to 8 bikes can be stored by bars that grip the bike wheels.

- Made from tubular steel.
- Simply bolts to floor.
- Fully welded no assembly required.
- Powder coated dark grey.

Traditional Bike Rack						
Size H.W.D.	Stores	Code	Price			
935.1750.600	6 Bikes	SRTRADCR6KXX	£235.43			
935.2350.600	8 Bikes	SRTRADCR8KXX	£294.29			



HOOP RACKS

Excellent for use as a free standing rack or for use with any of our shelters.

- Made from 50mm dia. tubular steel.
- Simply bolts to floor.
- Fully welded no assembly required.
- Powder coated light grey other colour options available.

Hoop Bike Rack			
Size H.W.D.	Stores	Code	Price
810.930.470	4 Bikes	SRHOOP072	£256.62
810.1710.470	6 Bikes	SRHOOP133	£384.93



BIKE LOOPS

Straightforward and simple, rider friendly, easy to use and encourages controlled and efficient cycle storage.

- Made from 50mm dia. tubular steel.
- Simply bolts to floor.
- Fully welded no assembly required.
- Powder coated light grey other colour options available.

Bike Loop				
Size H.W.	Stores	Code	Price	
805.470	2.0%	SRLOOPSU2	SRLOOPSU2	£135.37
805.470	2 Bikes	SRLOOPGR2*	£135.37	





SHEFFIELD LOOPS



This low maintenance cycle stand is a classic design which allows the bicycle wheel and frame to be locked securely onto the stand by the user's own lock.

- Sheffield loops can be surface mounted or grouted underground.
- Grouted loops are provided with 250mm length below ground, as standard; longer lengths can be provided on request.
- Available as galvanised or zinc coated and powder coated to any
- Loops are also available in brushed or polished stainless steel on request.
- Adult loops are 800mm high x 715mm wide.
- Junior loops are 600mm high x 715mm wide.

Sheffield Loops							
Size	Mount Options	Galvanised	Price	Zinc & Powder Coated	Price		
Adult	Floor Mounted	SRSHL8071FVX	£59.00	SRSHL8071FJX	£73.00		
Adult	Grouted	SRSHL1071GVX	£59.00	SRSHL1071GJX	£73.00		
Junior	Floor Mounted	SRSHL6071GVX	£59.00	SRSHL6071GJX	£73.00		
Julioi	Grouted	SRSHL8571GVX	£59.00	SRSHL8571GJX	£73.00		





Sheffield racks provide secure parking for anything from 4 bikes upwards. Toast racks are a popular purchase for use with our range of cycle shelters and compounds.

Racks comprised of two or more Sheffield Loops.

- Two to four loop units available as galvanised or zinc coated and powder coated to any RAL colour.
- Units of five or more loops are available as galvanised only.
- Sheffield racks are available using either Sheffield Adult or Junior Loops.
- Desired space between loops must be specified at point of order.

Sheffield Racks							
Size	Loops	Galvanised	Price	Zinc & Powder Coated	Price		
	2	SRSHT80712VX	£229.91	SRSHT80712JX	£229.91		
A de la	3	SRSHT80713VX	£345.79	SRSHT80713JX	£345.79		
Adult	4	SRSHT80714VX	£461.66	SRSHT80714JX	£461.66		
	5	SRSHT80715VX	£577.54	SRSHT80715JX	£577.54		
	2	SRSHT60712VX	£229.91	SRSHT60715JX	£229.91		
Junior	3	SRSHT60712VX	£345.79	SRSHT60715JX	£345.79		
Juliot	4	SRSHT60712VX	£461.66	SRSHT60715JX	£461.66		
	5	SRSHT60712VX	£577.54	SRSHT60715JX	£577.54		

QMP

cupboards

COST SAVER RACKS



WALL MOUNTED COST SAVER BIKE RACKS

These cost effective cycle racks for one bike are available in three designs with a choice of 90° or 60° angle to the wall.

- Fully welded construction.
- Made from mild steel.
- Choice of 90° or 60° angles.
- Powder coated exterior grade black.



Minimalist Design H.400 x W.100 x D.260

minimalist 2 csign in 100 X inition X 21200					
	Angle	Code	Price		
	90 Degrees	SRCSM904011A	£32.19		
	60 Degrees	SRCSM604011A	£32.19		

FLOOR MOUNTED COST SAVER BIKE RACKS

These cost effective cycle racks for one or two bikes are available for floor mounting onto concrete.



Double Sided H.560 x W.570 x D.120						
Angle	Price					
2 Bikes	SRCSFM25656A	£64.62				

Single Sided H.560 x W.310 x D.120					
	Capacity	Code	Price		
	1 Bike	SRCSFM15631A	£45.56		



WALKWAYS

118 Premier

Wall Mounted 119

pallets

PREMIER WALKWAYS



A stylish free standing walkway ideal for connecting two buildings, available in three metre lengths. Constructed with a curved roof made from UV resistant polycarbonate panels mounted on a powder coated steel frame.

- Stylish curved roof made from opaque polycarbonate panels mounted onto a steel frame.
- All metal parts powder coated for improved weather resistance.
- Optional side panels made from tough clear perspex for improved weather protection (can be mounted either side).
- Must be bolted to 250mm thick concrete (fixings included).
- Delivered in knock-down form.

Connecting two buildings with a walkway

- Keeps people dry as they move from building to building.
- Prevents goods and materials from getting wet whilst in transit.
- Provides up 97% ultra-violet protection.





COLOUR OPTIONS











Premier Walkway - Initial						
Size H.W.D. Description Code Price						
2330.2000.3000	Roof Only	SWV3000MIR	£1,645.76			
	Roof & One Side	SWV3000MI1	£2,193.97			
	Roof & Two Sides	SWV3000MI2	£2,742.19			

Premier Walkway - Extension						
Size H.W.D.	Description Code		Price			
	Roof Only	SWV3000MER	£1,206.29			
2330.2000.3000	Roof & One Side	SWV3000ME1	£1,755.62			
	Roof & Two Sides	SWV3000ME2	£2,304.03			

WALL MOUNTED WALKWAYS



A stylish wall mounted walkway ideal for connecting two buildings, available in three metre lengths. Constructed with a curved roof made from UV resistant polycarbonate panels mounted on a powder coated steel frame.

- Covered walkway that fixes to the side of a building.
- Modular design in three metre lengths.
- Stylish curved roof, made from UV resistant opaque polycarbonate mounted on a steel frame.
- Optional side panels made from tough clear perspex for improved weather protection.
- Must be bolted to 250mm thick concrete (fixings included).
- Delivered in knock-down form.

Connecting two buildings with a walkway

- Keeps people dry as they move from building to building.
- Prevents goods and materials from getting wet whilst in transit.
- Provides up to 97% ultra-violet protection.





COLOUR OPTIONS











Wall Mounted Walkway (Initial)				
Size H.W.D.	Description Code		Price	
2270.1900.3000	Roof Only	SWM241930MR	£905.84	
	Roof & One Side	SWM241930MS	£1,948.46	

Wall Mounted Walkway (Extension)				
	Size H.W.D.	Description	Code	Price
2270 4000 2000	Roof Only	SWM241930ER	£845.30	
	2270.1900.3000	Roof & One Side	SWM241930ES	£1,766.84




SMOKING SHELTERS

122	Premier	125	Supreme

- **Traditional** 123 126 Wall Mounted
- 124 Executive 127 Accessories

PREMIER SMOKING SHELTERS




The Premier Smoking Shelter has a curved roof made from translucent polycarbonate panels, giving up to 97% UV protection. The contemporary design enables employers to provide a modern and aesthetically pleasing smoking area away from main entrances and exits.

- Robust all-weather construction.
- Choice of clear perspex or powder coated steel perforated side & back panels.
- Adjustable feet for on-site positioning.
- More than 50% open area to allow rapid dispersal of cigarette fumes.
- Suitable for up to 9 people.
- Parabolts for surface mounting included. Must be bolted to 250mm thick concrete for stability.
- Site survey and erection service available.



COLOUR OPTIONS



LXX	BXX	GXX

Premier Shelter - Clear Perspex Sides				
Size H.W.D.	Capacity	Code	Price	
2320.3000.2100	9 People	SS223021X	£3,459.62	

cupboards

TRADITIONAL SMOKING SHELTERS



Recent legislation throughout the UK banning smoking in public places including the workplace has resulted in employers adopting new codes of practise to accommodate smokers. These shelters enable employers and establishments to create a designated smoking area away from main entrances and exits.

- Robust all-weather construction.
- 6mm clear perspex sides with choice of perforated sheet steel or perspex back.
- Adjustable feet for on-site positioning.
- More than 50% open area to allow rapid dispersal of cigarette fumes.
- Smaller shelters suitable for up to 9 people, larger shelters up to
- Parabolts for surface mounting included. Must be bolted to 250mm thick concrete for stability.

Traditional Shelter - Perforated Steel Back				
Size H.W.D.	Capacity	Code	Price	
2180.2450.1900	7 People	SS212419P	£2,450.81	
2180.2450.2500	9 People	SS212425P	£2,886.35	
2180.3060.1900	9 People	SS213019P	£2,770.99	
2180.3060.2500	12 People	SS213025P	£3,690.34	





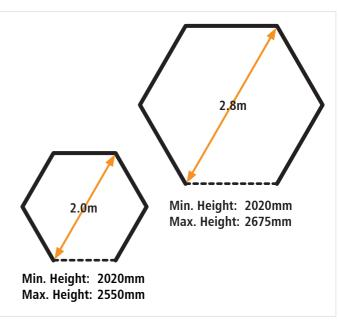
Traditional Shelter - Clear Perspex Back				
Size H.W.D.	Capacity	Code	Price	
2180.2450.1900	7 People	SS212419X	£2,635.62	
2180.2450.2500	9 People	SS212425X	£3,101.77	
2180.3060.1900	9 People	SS213019X	£2,982.88	
2180.3060.2500	12 People	SS213025X	£3,923.41	

EXECUTIVE SMOKING SHELTERS



The vanguard of the next generation of smoking shelters. Here, strong design aspects are counter balanced with the functional requirements of a smoking shelter to produce a highly attractive structure that would grace the grounds of any corporate HQ.

- Attractive hexagonal shape.
- Greater than 50% open to comply with current UK legislation and to allow the rapid dispersal of cigarette fumes.
- Supplied in kit form with easy to follow instructions for on site assembly and installation.
- Clear Perspex sides for all round visibility.
- Standard unit holds 3-5 people at a time.
- Large unit holds 6-8 people at a time.
- Adjustable legs for on-site leveling.
- Must be bolted to 250mm thick concrete with parabolts supplied.



COLOUR OPTIONS





Executive Smoking Shelter					
Size Point to Point	Code	Price			
2.0 metres	SSHEX19DX	£2,230.69			
2.8 metres	SSHEX28DX	£3,013.49			

additional

SUPREME SMOKING SHELTERS



A simple yet stylish, free-standing shelter suitable for providing cover for smokers. Constructed with a curved roof made from UV resistant polycarbonate panels mounted on a powder coated steel frame. As aesthetically pleasing as our Executive Shelter, the Supreme provides a more cost-effective option, which can also be used as a waiting shelter.

- A modular system, which is easily extended to accommodate any number of people.
- Greater than 50% open to comply with UK legislation and to allow rapid dispersal of cigarette fumes.
- Optional side panels made from tough clear perspex for improved weather protection, which can be mounted on either side.
- Must be bolted to 250mm thick concrete (fixings included).
- Delivered in knock-down form.



COLOUR OPTIONS











upreme	Smoking	Shelter

Size H.W.D.mm	Code	Price
2300, 2000, 3000,	SSSLIPSOOD	f2 732 65

LARGE WALL MOUNTED SMOKING SHELTERS



Aimed at locations where space is at a premium, this shelter provides cover for up to 8 smokers.

- Robust all-weather construction.
- Greater than 50% open.
- Translucent polycarbonate roof provides up to 97% UV protection.
- Fixes to a suitable wall on one side (fixings not included) while supporting legs bolted to floor (Parabolts included). Must be bolted to 250mm thick concrete for stability.
- Site survey and erection service available.



COLOUR OPTIONS

Please add corresponding letters to the end of the code







SMALL WALL MOUNTED SMOKING SHELTERS



Aimed at helping smaller companies comply with legislation governing smoking at work, this shelter provides cover for up to 3 smokers.

- Robust all-weather construction.
- Greater than 50% open.
- Translucent polycarbonate roof and side panels provide up to 97% UV protection.
- Simply bolts to a suitable wall (fixings not included).
- Site survey and erection service available.

If sited within 5 miles of the coast, we strongly recommend an additional weather treatment for the steel work. This is available for a modest additional charge.

Small Wall Mounted Smoking Shelter				
Size H.W.D.	Capacity	Code	Price	
1100.2000.1100	3 People	SS102011WM2	£553.26	

ACCESSORIES

QMP














SMOKING BINS

A. Smokers Pole			
Size H.D.	Colour	Code	Price
1041. 324	Black	SMOKEPOLEBXX	£110.30
1041. 324	Silver	SMOKEPOLESXX	£110.30

B. Wall Mounted Stainless Ste	el Bin	
Size H.W.D.	Code	Price
280. 265. 110	SSWMTBINZZXX	£73.05
C. Tuscan Smoking Bin		
Size H.W.D.	Code	Price

TUSCANSMBINB

LIGHTING

E. Bulkhead Light Unit		
Size H.W.D.	Code	Price
110.210.210	SSBHLGHTZZXX	£130.66

F. Fluorescent Light Unit		
Size H.W.D.	Code	Price
1320.75.105	SSFLLGHTZZXX	£122.42

FRAME MOUNTED SEATS For Premier Shelter

1001. 311. 311

D . Frame Mounted Seat - Front		
Length	Code	Price
1260	S2INTPER1210	£158.91
D. Frame Mounted Seat - Rear		
Length	Code	Price
1400	S2INTPER1310	£177.75

PERCH SEATS

Size H.W.D.	Code	Price
900.1150.300	SSSSPSETZZXX	£282.51
G. Powder Coated Perch Seat	- Light Grey	
Girowaer coatear eren seat	,	
Size H.W.D.	Code	Price

£130.00